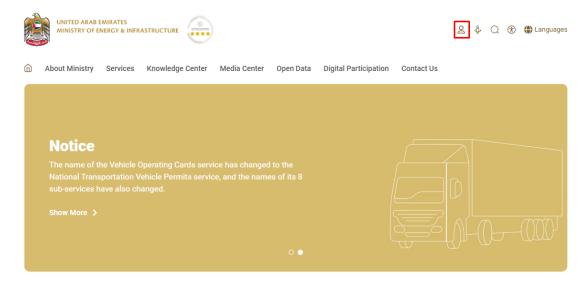
User Manual

Geophysical Studies Purchase Request

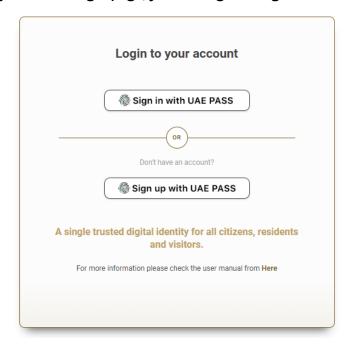
V 1.0

2023

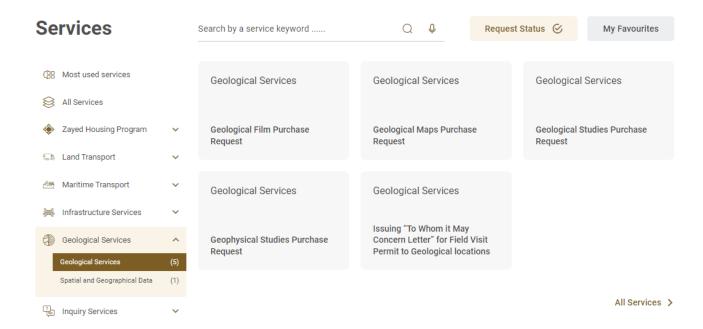
- 1. Open MOEI website: https://www.moei.gov.ae
- 2. Click on "LOGIN" on the header



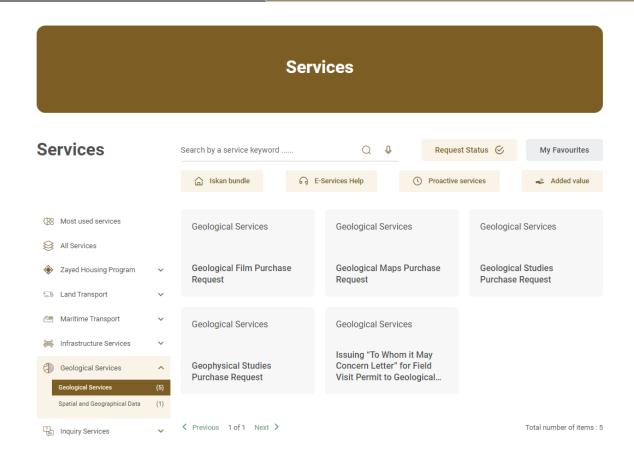
3. Then it will redirect you to the Login page, you can login using UAE PASS.



4. From the home page, go to "Services" tab, then choose "Geological Services".



- 5. From Services Page, choose the category "Geological Services".
- 6. Then select the needed service "Geophysical Studies Purchase Request", you can view the service Info or start the service immediately.



- 7. Add the required geological report to Cart by following the steps below:
 - a. You can search for the required report by typing keywords and also select through option type menu



- b. Click on "Show Options" button of each report you want
- c. Select reports that you want to purchase

- d. Enter the required quantity
- e. Click "Add to Cart" & a message will appear to show that the report is added successfully to the cart



Note: repeat the same process for each report you want

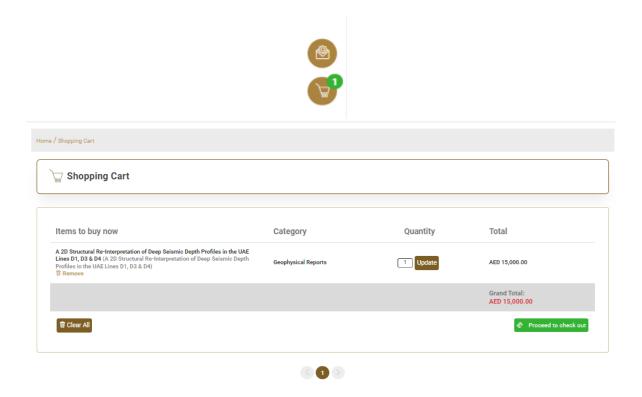


Product added to cart

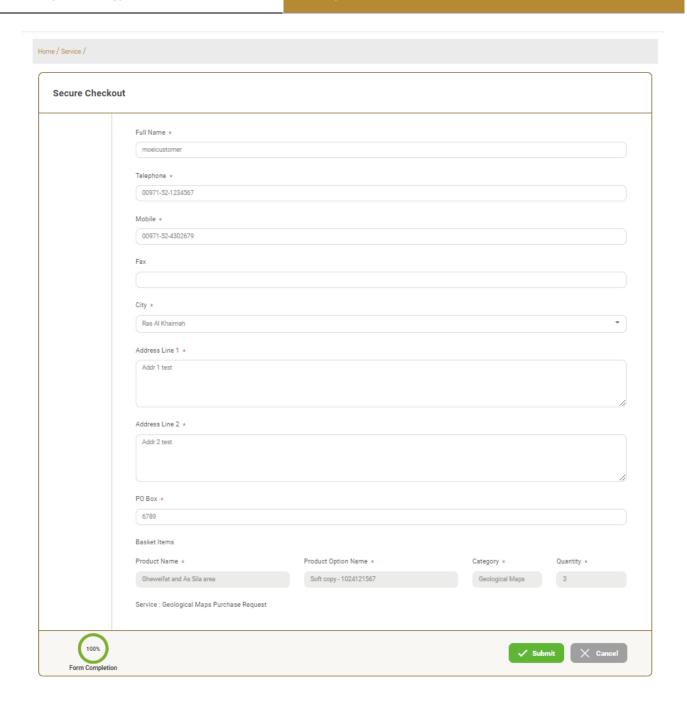


8. the items will be added to the cart, please click on cart icon and click "Proceed to checkout" for the payment

Geophysical Studies Purchase Request



9. Fill the delivery address & Click the button "Submit" for the payment process.



10. You will be redirected to payment gateway to complete your payment process. Select the payment method from the list.



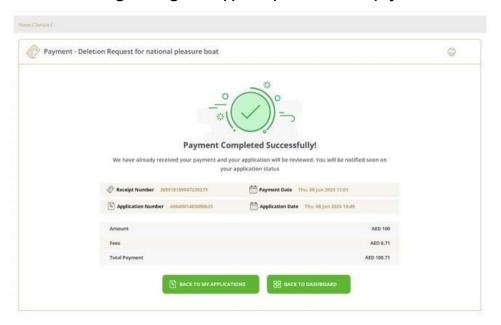
11. Payment details will appear, please click on "Proceed with Payment" button to go to next step



12. Add Card details and click on "I agree to Terms & Conditions", then click on "Pay Now" button

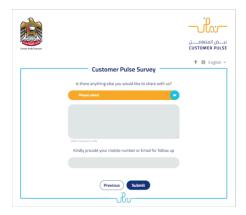


13. The following Message will appear upon successful payment:



- 14. Your reference number for the request will be displayed on the ministry website page once the payment is successfully completed.
- 15. Soft copy of the report will be added to the customer's page on the website upon payment, along with a copy of the payment receipt, and a hard copy of the report will be delivered through the shipping companies.
- 16. Fill in the satisfaction survey about the eService, when the following pop-up shows up:





17. you can also view and download the certificate from the end user dashboard through Request Status boxes Or My Application:

My Application/My Payment:

a. Click on the My Application as shown in the image below



for searching/filtering the requests based on Reference Number/Request
Date/Service Name/Request Status:

